

Ryan White Quality Management Update 2014

Birddie Felkel, MSN, RN

South Carolina Department of Health and Environmental Control

Promoting and Protecting the Health of the Public and the Environment

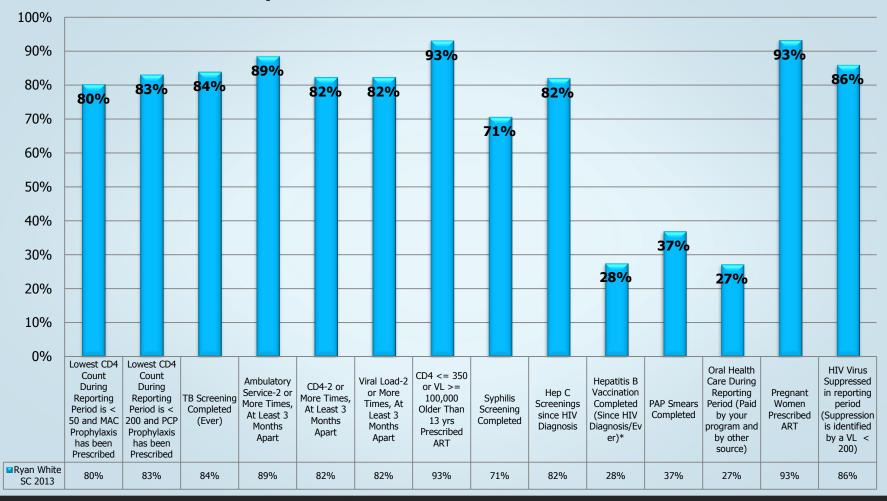


Ryan White Summary

- South Carolina CY 2013 Data
- SC Data trends for CY 2012 to CY 2013
- Comparison: SC CY 2012 to CY 2013 to Target

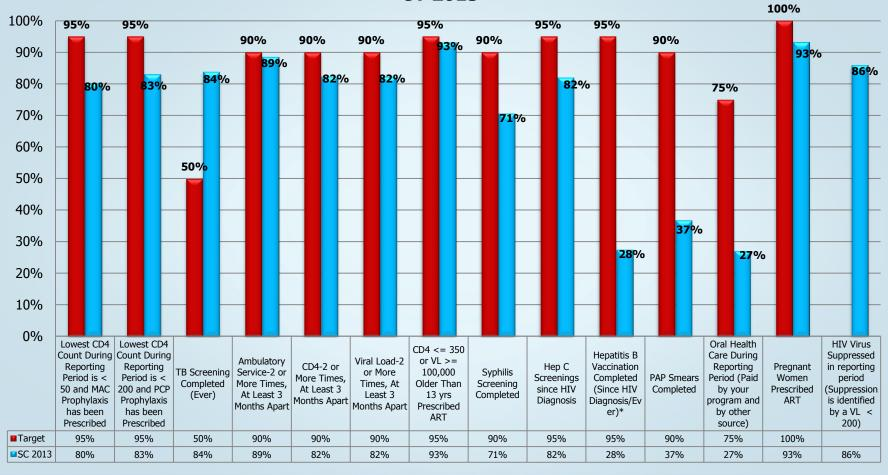


Ryan White: South Carolina for CY2013





Ryan White Performance Measures Outcomes CY 2013



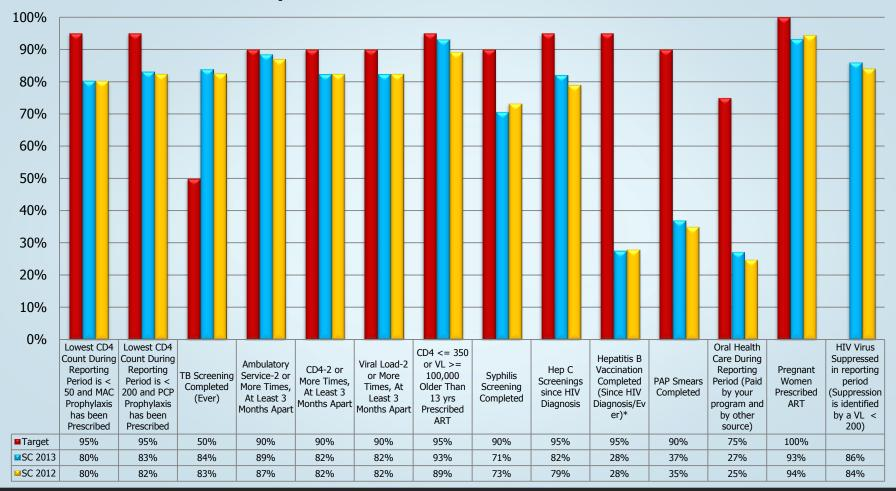


CRC Compare from the HAB Performance Measures Selected by the Statewide Steering Committee

Selected by the Statewide Steering Committee			
Criteria	Target	SC 2013	SC 2012
Lowest CD4 Count During Reporting Period is < 50 and MAC Prophylaxis has been Prescribed	95%	80%	80%
Lowest CD4 Count During Reporting Period is < 200 and PCP Prophylaxis has been Prescribed	95%	83%	82%
TB Screening Completed (Ever)	50%	84%	83%
Ambulatory Service-2 or More Times, At Least 3 Months Apart	90%	89%	87%
CD4-2 or More Times, At Least 3 Months Apart	90%	82%	82%
Viral Load-2 or More Times, At Least 3 Months Apart	90%	82%	82%
CD4 <= 350 or VL >= 100,000 Older Than 13 yrs Prescribed ART	95%	93%	89%
Syphilis Screening Completed	90%	71%	73%
Hep C Screenings since HIV Diagnosis	95%	82%	79%
Hepatitis B Vaccination Completed (Since HIV Diagnosis/Ever)*	95%	28%	28%
PAP Smears Completed	90%	37%	35%
Oral Health Care During Reporting Period (Paid by your program and by other source)	75%	27%	25%
Pregnant Women Prescribed ART	100%	93%	94%
HIV Virus Suppressed in reporting period (Suppression is identified by a VL < 200)		86%	84%

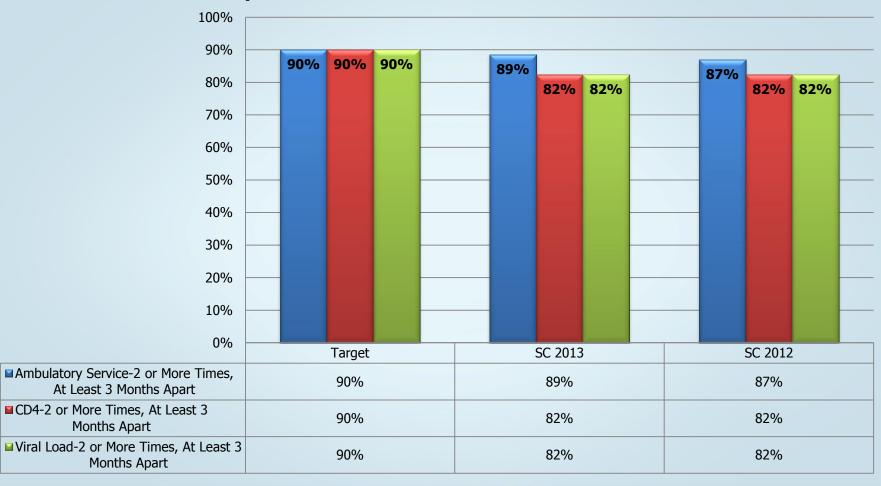


Ryan White Performance: 2012 - 2013



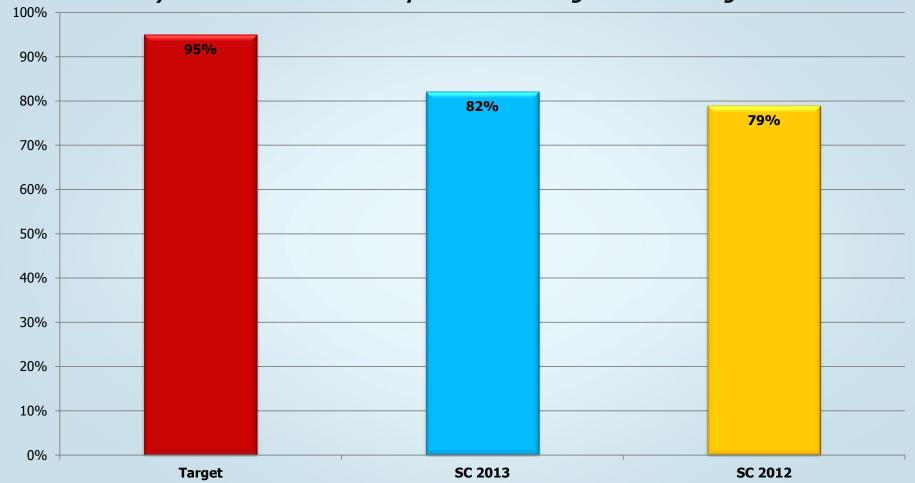


Ryan White Data Trends: Retention in Care



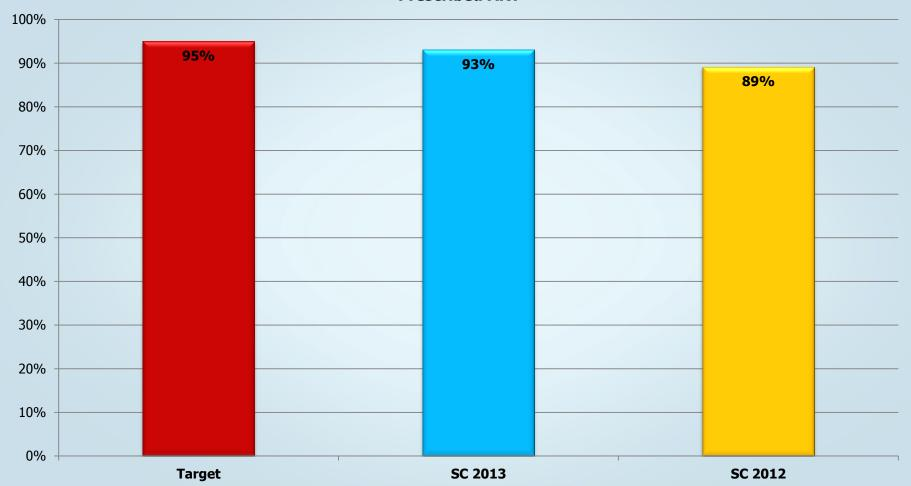


Ryan White Data Trends: Hepatitis C Screenings since HIV Diagnosis



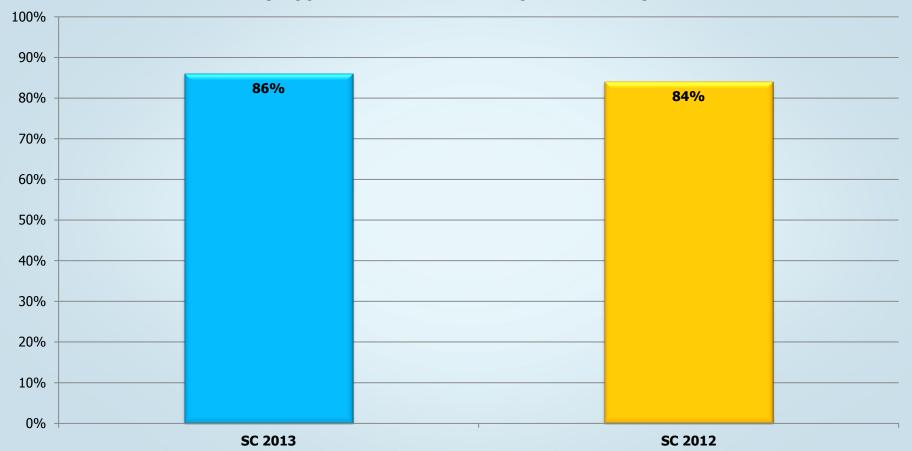


Ryan White Data Trends: CD4 <= 350 or VL >= 100,000 Older Than 13 yrs Prescribed ART





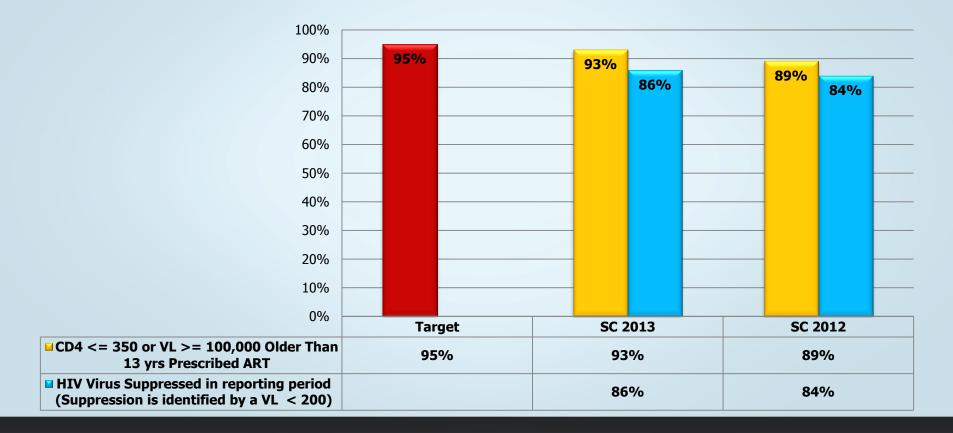
Ryan White Data Trends: HIV Virus Suppressed in reporting period (Suppression is identified by a VL < 200)





Ryan White Data Trends: CD4 <= 350 or VL >= 100,000 Older than 13 years prescribed ART

HIV Virus Suppressed in reporting period (Suppression is identified by a VL < 200)





Continuum of Care aligned with HAB HIV Performance Measures

HIV Continuum	HAB Performance Measure Category	Performance Measure(s)
niv continuum	Picusure category	renormance ricusure(s)
Testing	System-Level	•HIV test results for PLWHA •HIV Positivity
Linkage	System-Level	 Waiting time for initial access to outpatient/ambulatory medical care Late HIV Diagnosis Linkage to HIV Medical Care
Retention (Quality of Care)	Core	HIV Medical Visit FrequencyGap in HIV Medical VisitsPneumocystis jiroveci Pneumonia (PCP) Prophylaxis
Antiretroviral Therapy (ART)	Core	Prescription of HIV Antiretroviral Therapy
Viral Suppression	Core	•HIV Viral Load Suppression



Contact Information:

Birddie Felkel, MSN, RN

Phone: (803) 898-0291

Email: felkelbo@dhec.sc.gov

STD/HIV Division

SCDHEC



CONTACT US

www.scdhec.gov

(803) 898-DHEC (3432)





